Triptycene Derivatives as Medicinal Agents

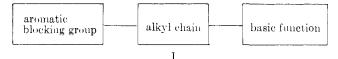
Edmund C. Kornfeld, Pam Barney, John Blankley, and William Faul

The Lilly Research Laboratories, Indianapolis 6, Indiana

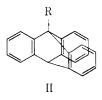
Received November 7, 1964

The reaction of benzyne with 9-substituted anthracenes yielded a series of triptycene derivatives, which were converted to a variety of drug-related structures containing triptycene as the aromatic blocking group. Several of the new compounds are active as antiinflammatory agents.

During the recent development of medicinal chemistry, drugs with widely varied clinical application have emerged, and a large number of these may be portrayed by the gross structural arrangement I.

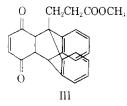


For some time evidence has accumulated¹ supporting the idea that maximum biological activity results only when the blocking group is planar. However, the recent advent of elinically useful drugs with bent or skewed aromatic moieties, *i.e.*, imipramine² and amitriptyline,³ etc., has refocussed attention on the steric requirements of the blocking group. With this in mind it was of interest to examine drugs containing the highly symmetrical, aromatic, but nonplanar triptycene blocking function (II). The present paper describes the preparation and pharmacological evaluation



of a series of triptycene derivatives containing typical drug-related side chains at the bridgehead position.

Chemistry.—Synthesis of the derivatives was initiated using the method developed originally by Bartlett⁴ for triptycene itself (II, R = H). Condensation of quinone with anthracene propionic ester afforded the adduct III in good yield. It was our plan to use the Bartlett^{4,5} or Theilacker⁶ procedures to convert this



())(a) A. Burger, R. T. Standridge, N. E. Stjernström, and P. Marchini, J. Med. Pharm. Chem., 4, 517 (1961); (b) B. Bellean, Can. J. Biochem. Physiol., 36, 731 (1958).

(2) Tofrand®; W. Schindler and F. Baefliger, Helv. Chim. Acta, 37, 472 (1954).

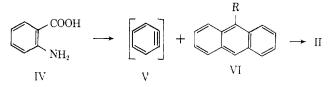
(3) Elavil®; H. Freed, Am. J. Psychiat., 117, 455 (1960).

(4) P. D. Bartlett, M. J. Ryan, and S. G. Cohen, J. Am. Chem. Soc., 64, 2649 (1942).

(5) P. D. Bartlett, S. G. Cohen, J. D. Colman, Jr., N. Kornblum, J. R. Landry, and E. S. Lewis, *ibid.*, **72**, 1003 (1950); P. D. Bartlett and E. S. Lewis, *ibid.*, **72**, 1005 (1950); P. D. Bartlett and F. D. Greene, *ibid.*, **76**, 1088 (1954).

(6) W. 'Pheilacker, U. B. Brose, and K. H. Beyer, Bec., 93, 1658 (1960);
 W. Theilacker and K. H. Beyer, *ibid.*, 94, 2968 (1961).

adduct to methyl 9-triptycenepropionate (II, $R = CH_2CH_2COOCH_3$), which could be further transformed to basic side chain derivatives. This approach was abandoned, however, when Wittig⁷ reported that ben-



zvne (V) would add to anthracene (VI, R = H) to form triptycene directly. The subsequent development of a very facile generation of benzyne (V) from anthranilic acid (IV) by Stiles and Miller⁸ and by Friedman and Logullo⁹ made triptycenes readily available. In our hands the formation of triptycenes by the Friedman and Logullo procedure from 9-substituted anthracenes was satisfactory when the substituent was electron donating. However, with electron-attracting groups at the 9position, the yields were disappointing (Table I). Of key importance for further transformations were triptycenealdehyde ethylene acetal (7) and methyl 9-triptycenepropionate (32). Of interest was the large difference in yield of acetals 6 and 7 where electronic factors are similar. Steric influences, which are minimized in the cyclic acetal 7, seem to be of dominant importance.

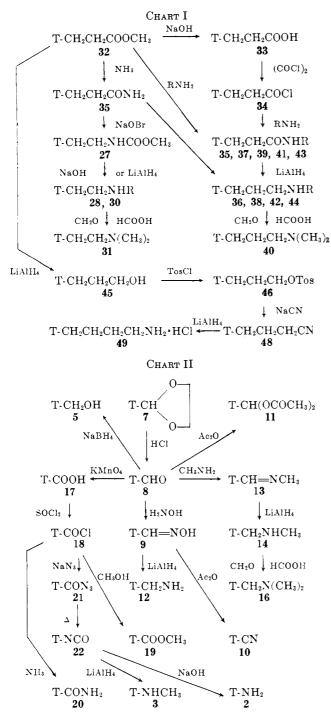
	T_{AB1/F_i} I	
	TRIPTYCENES FROM 9-SUBSTITUTED AN	THRACENES
N_{Θ_1}	33	Yield, 💥
1	NO_2	15
4	CH_2CI	70
5	CH_2OH	6
6	$CH(OCH_3)_2$	-1
7	$\begin{array}{c} \operatorname{OCH}_2\\ \operatorname{HC} < \stackrel{?}{\underset{\operatorname{OCH}_2}{:}} \end{array}$	
8	CHO	Nil
10	CN	Nit
23	CH_2CH_2CH	131
32	$\rm CH_2CH_2COOCH_3$	50

Methyl 9-triptycenepropionate was the starting material for elaboration of the 2-, 3-, and 4-carbon side chain series as outlined in Chart I (T = 9-triptycyl). The ethylene acctal of triptycenealdehyde provided a very convenient entry into the single-carbon side-chain group as summarized in Chart II. Triptycenealdehyde (8) was readily available by hydrolysis of the acetal 7, and oxidation of the aldehyde to triptycene-

⁽¹⁷⁾ G. Wictig and R. Ludwig, Angew. Chem., 68, 40 (1956); G. Witcig, Org. Sypt., 39, 75 (1959).

⁽⁸⁾ M. Stiles and R. G. Miller, J. Am. Chem. Soc., 82, 3802 (1960).

⁽⁰⁾ L. Friedman and F. Logullo, *ibid.*, 85, 1549 (1963).

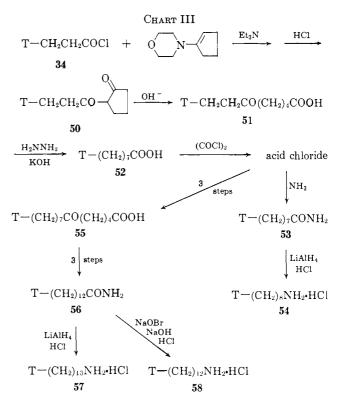


carboxylic acid (17) was accomplished in excellent yield using potassium permanganate in pyridine. This route to the acid seems more convenient than previous methods.

The 8-carbon side-chain series (Chart III) was made available by acylation of the morpholine enamine of cyclopentanone with the acid chloride of triptycenepropionic acid (34).¹⁰ Repetition of the enamine procedure on the octanoic acid **52** lengthened the side chain to 13 carbons (Chart III). The amide **56** so formed was transformed to the tridecylamine **57** and by Hofmann degradation to the dodecylamine. **58**.

Properties of the triptycene derivatives prepared in the present work are summarized in Table II.

Pharmacological Evaluation.—The triptycene derivatives were screened in normal mice. Groups of



mice were given graded i.p. doses of the various compounds; gross behavioral effects were observed, and comparison was made with known drugs. The bridgehead amines 2 and 3 were CNS depressants, while the 1-carbon side-chain amines 12, 13, and 14 showed a mixed CNS stimulant and depressant activity. The longer chain amines were characterized mainly as weak CNS depressants. On the whole the series was lacking in CNS activity of an interesting magnitude. From these results we would conclude that triptycene does *not* function as a very effective aromatic blocking group in CNS-type drugs. The evidence from this series seems to support the idea that gross planarity of the blocking group is important.

With these results as background, the new compounds were then screened in the carragenin-inflamed rat paw antiinflammatory test.¹¹ At a dose of 50 mg./kg. given subcutaneously, the extent of inhibition of inflammation as recorded in Table II was observed. It may be noted that: (1) triptycenes lacking a basic side chain are devoid of significant activity, (2) bridgehead amines **2** and **3** are also inactive, and (3) best activity is observed with side chains containing two or more carbon atoms. Further testing has indicated rather low oral activity for the series.

Experimental¹²

9-Substituted Anthracenes.—The 9-nitroanthracene and anthracene-9-carboxaldehyde were commercial samples. The aldehyde was converted to the dimethyl acetal using methanol¹³ and to the ethylene acetal by means of ethylene glycol.¹⁴ The 9-cyanoanthracene was made from the aldehyde.¹⁵ 9- β -Chloro-

- (13) J. S. Meek and J. R. Dann, J. Org. Chem., 21, 968 (1956).
- (14) G. Rio and B. Sillion, Compt. rend., 244, 625 (1957).

⁽¹¹⁾ C. A. Winter, E. A. Risley, and G. W. Nuss, Proc. Soc. Exptl. Biol. Med., 111, 544 (1962).

⁽¹²⁾ All melting points are corrected. Infrared, ultraviolet, and n.m.r. spectra were obtained on most of the compounds reported and were consistent with the structures indicated.

 ⁽¹⁵⁾ L. F. Fieser and J. L. Hartwell, J. Am. Chem. Soc., 60, 2555 (1938);
 J. S. Meek and J. W. Rowe, *ibid.*, 77, 6677 (1953).

TABLE H

9-SUBSTITUTED TRIPTYCENES



				\checkmark							
						12	· 0,			5 -	1. fr
No.	R	$M.p.z \cong C.$	Solvent"	Formala	€a)eri.	Found	Caled.	Fonni	Caled.	Found	iabdət.
1	NO_2	$246-248.5^{\circ}$	P	$C_{20}H_{13}NO_2$							
2	$NH_2 \cdot HCl$	$354 - 380^{5}$		$C_{29}H_{45}N$ HCl					4.58	4.53	U U
3	NHCH ₃ ·HCl	330 - 334		C ₂ H ₁₅ N HCl					4.38	4.25	í i
4	CH_2Cl	229.5 - 236.5	Ь	$C_{21}H_{15}Cl$	83,29		4.99	5.19	11.71	11.68	
5	CH ₂ OH	238-240	M	$C_{21}H_{16}O$	88.70	88.87					• • •
							5.67	5.81	· · ·		
G	$CH(OCH_3)_2$	259.5 - 261	М	$C_{23}H_{20}O_2$	84.12	83.88	6.14	6.28			
-	OCH ₂	004 005	1			1.4 A.A.					
7	$HC < UCH_2$	284 - 285	DM	$\mathrm{C}_{23}\mathrm{H}_{18}\mathrm{O}_2$	84.04	84.42	5,56	5,58			13
	CHO		4.332					4			
8		235-238	AW	$(C_{21}H_{04})$	59.00	88.82	5,00	4.99		· · · -	a
9	CH==NOH	227~229	TP	$C_{21}H_{15}N(0)$					4.71	4.70	Ú.
10	CN	297 - 299	EP	$\mathrm{C}_{21}\mathrm{H}_{13}\mathrm{N}$	90.29	90.24	4.69	4.83	5.02	4.74	
11	$CH(OCOCH_3)_2$	280.5 - 281	DM	$C_{25}H_{20}O_3$	78.11	78.00	5.24	5.46			
12	$CH_2NH_2 \cdot HCl$	326.5 - 332		$C_{21}H_{17}N \cdot HCl$	78.86	78.85	5.67	5.67	4.38	4.25	24
13	CH=-NCH ₃	260262	DMW	$C_{22}H_{17}N$	89.46	88.80	5.80	6.12	4.74	4.61	
14	CH_2NHCH_3	207~210	DM	$C_{22}H_{19}N$	88.85	88.97	6.44	6.56	4.71	4.43	
15	CH ₂ NHCH ₃ HCl	325-328	ME	C ₂₂ H ₁₉ N·HCl	79.14	79.04	6.03	6.09	4.20	3.97	0
16	$CH_2N(CH_4)_2 \cdot HCl$	295300	ME	$C_{23}H_{21}N \cdot HCl$	79.40	79.61	6.37	6.60			19
									4.03	3.82	
17	COOH	353-357*	DM	$C_{21}H_{14}O_2$	84.54		4.73	4.96	1.1.1		
18	COCI	$192 - 194^{5}$	BP	$C_{21}H_{00}ClO$	11.11^{c}	11.11	6 C A		s + +	1 A A	
19	COOCHa	195^{5}	М	$C_{22}H_{16}O_2$							
20	$CONH_2$	$294 - 298^{5}$		$C_{29}H_{15}N()$	84.82	84.56	5.09	4.97	4.71	4.65	
21	CONa	$248.5 - 249^{5}$		$C_{20}H_{33}N_3O$							
22	NCO	$248 - 249^{5}$	CW	$C_{22}H_{3}NO$							
$\frac{23}{23}$	CH_2CH_2Cl	168-170.5	ĿМ	$C_{22}H_{17}Cl$		82.63	5,40	5.38	11.19	11.42	
,			1.7.11	C 2211), C 1	1.07.1.17		.,	17.190	11.10	11.1-	
24	CH ₂ CH ₂ N HCl	293 - 296	М	$C_{26}H_{25}N\cdot HCl$	80.49	80.32	6.75	6.76	3.61	3.55	
517	CHOHCN	224227	TP	C U NO	07 11	05.05	1	- 01	1	1 40	
25				$C_{22}H_{15}NO$	85.41	85.37	4.89	5.01	4.53	4,46	* + + 24-4
26	CHOHCH ₂ NH ₂ ·HCl	325~327	NE	C22H3NO+HCl	73,59	73.57	5.89	5.96	3,90	3.75	60
				$0.5 H_2 O$							
27	CH ₂ CH ₂ NHCOOCH ₃	243, 248, 5	SW	$\mathrm{C}_{24}\mathrm{H}_{20}\mathrm{NO}_2$	81.10	81/01	5,96	5.91	3.94	3.98	0
28	$CH_2CH_2NH_2$	$193 \cdot 194 \cdot 5$	DM	$C_{22}H_{22}N$	88,85	88.61	6.44	6.51	-4.71	4.52	33
29	CH₂CH₂NH₂ · HCl	342 - 349	SE	$C_{22}H_{19}N \cdot HCl$	79.14	-78.03	6.03	6.68			55/30
30	CH ₂ CH ₂ NHCH ₃	>350	SE	$C_{23}H_{21}N$ HCl	79.40	79.50	6.37	6.51	4.03	3.84	50
	HCl			014111111111			0.00				
•• 1		345349	ME	$C_{24}H_{23}N \cdot HCl$	79.64	79.39	6.68	6.90	3.87	3.82	38
31	$\mathrm{CH}_{2}\mathrm{CH}_{2}\mathrm{N}(\mathrm{CH}_{3})_{2}\cdot$	いせいべいせい	3112	C/24112318 + 11C/4	111,04	19.09	0.05	0.20	0.00	0.Q2	00
	HCl						•				
32	CH2CH2COOCH,	156 - 158	M	$\mathrm{C}_{24}\mathrm{H}_{20}\mathrm{O}_2$		84.60	5.92	5.94		1.5.1	20
33	CH_2CH_2COOH	204.5 - 208	BP	$C_{23}H_{18}O_{2}$	84.05	84.32	5,77	5.71			1.1.1
-34	CH ₂ CH ₂ COCl	168 - 172	BP	$C_{23}H_{17}ClO$	10.28°	10.14					4.8.9
35	CH ₂ CH ₂ CONH ₂	265 - 267	MW	$C_{20}H_{10}NO$	84.89	85.02	5.89	5.95	4.30	4.27	
36	$(CH_2)_3NH_2 \cdot HCl$	295300	SE	$C_{23}H_{21}N \cdot HCl$	79.40	79.47	6.37	6.88	4.03	3.88	<u>68</u>
37	CH ₂ CH ₂ CONHCH ₃	247.5-249	М	C ₂₉ H ₂₉ NO	84,92	84.60	6.24	6.18	4.13	4.12	0
38	$(CH_2)_3 NHCH_3 \cdot HCl$	334-336	SE.	C ₂₄ H ₂₉ N·HCl	79.64	79.43	6.68	6.75	3.87	3.84	63
						84.99				3.78	8
39	$CH_2CH_2CON(CH_3)_2$	219-221	BP	$C_{25}H_{23}NO$	84.95		6.56	6.75	3.96		
40	$(CH_2)_3N(CH_3)_2 \cdot HCl$	285 - 314	SE	$C_{26}H_{25}N \cdot HCl$	79.87	79.97	6.97	7.08	3.73	3,49	37
41	CH₂CH₂CONHAd [⊿]	235-237	OP	$\mathrm{C}_{a3}\mathrm{H}_{a3}\mathrm{NO}$					3.05	2.94	1.1
42	$(CH_2)_3NHAd \cdot HCF$	>380		$C_{33}H_{35}N \cdot HCl$	82.21	82.03	7.52	5.60	2.91	2.87	C1
43	CH ₂ CH ₂ CONHV ^e	191.5 - 194	DMW	$\mathrm{C}_{33}\mathrm{H}_{11}\mathrm{NO}_{3}$	80.95	80.71	6.38	6.5t	2.86	2.83	
-1-1	$(CH_2)_3 NHV \cdot HCl^e$	265.5 - 266.5	DE	$C_{33}H_{53}NO_2 \cdot HCl$	-6.92^{c}	6.92			2.74	2.94	34
45	CH ₂ CH ₂ CH ₂ OH	196 - 199	BP	$C_{23}H_{20}O$	88.42	88.26	6.45	6.46			
46	$(CH_2)_0OSO_2C_6H_1CH_1$	220-222	FЕ	$C_{30}H_{26}O_3$	6.87^{t}						
47		179-181	GM		84.71	84.59	6.26	<u>в</u> 35			
	(CH ₂) ₉ OCOCH ₃			$C_{25}H_{22}O_2$					4.36	4.23	
48	CH ₂ CH ₂ CH ₂ CN	218-221	DMW	$C_{24}H_{19}N$	89.68	89.68	5,96	6.01			(D)
49	$(CH_2)_4NH_2 \cdot HCl$	290	MB	$C_{24}H_{23}N \cdot HCl$	9. 8 0°	9,99		• • •	3.87	3.59	61
	O,										
50	CHCHCO	Shara haran	T17115	O TT ()	0 – 0	0 F - 50	a (a	0.01			
50	CH ₂ CH ₂ CO	206209	FEP	$\mathrm{C}_{28}\mathrm{H}_{24}\mathrm{O}_2$	80.68	85.56	6.16	6.31		÷ •	
51	$CH_2CH_2CO(CH_2)_{r^*}$	201-203	()	$C_{28}\Pi_{26}\Theta_{3}$	81 (12)	82.28	6.38	6.45			
• • • •	COOH			 "AFFER" (2) 	··· · ·· ·		11.1 1 1.1			,	
		175 179	M	$c \perp 0$	91.01	\$1.45	7 10	7 11			
- 5 <u>2</u> - 5	$(CH_2)_7COOH$	175-178	M	$C_{28}\Pi_{28}O_8$		84.45	$\frac{7.12}{-20}$		3.54	5.53	1.1.1
53	$(CH_2)_3 CONH_2$	167-169	BI_1	$\mathrm{C}_{28}\mathrm{H}_{29}\mathrm{NO}$	50.02	84.83	7.39	7.38	0.0±	0.00	• ~

TABLE II (Continued)

					C,	%	<u>—</u> Н,	%	~~_N,	%	76°
No.	R	M.p., °C.	$Solvent^a$	Formula	Calcd.	Found	Caled.	Found	Caled.	Found	inhibit.
54	$(CH_2)_8NH_2 \cdot HCl$	233 - 235	NE	$C_{28}H_{31}N \cdot HCl$	80.44	79.66	7.71	7.76	3.35	3.05	60
55	$(CH_2)_7 CO(CH_2)_{4}$ -	153 - 154	OE	$C_{33}H_{36}O_3$	82.46	82.20	7.55	7.58			
	COOH										
56	$(CH_2)_{12}CONH_2$	117 - 121	\mathbf{BS}	$C_{33}H_{34}NO$					3.01	2.82	
57	$(CH_2)_{13}NH_2 \cdot HCl$	160 - 162	\mathbf{ME}	$C_{33}H_{41}N \cdot HCl$	7.26°	7.20			2 .86	2.83	34/20
58	$(CH_2)_{12}NH_2 \cdot HCl$	163 - 165	NE	$C_{32}H_{39}N \cdot HCl$	7.48°	7.38	• • •		2.95	2.91	52/20
	\cdots		- (T	> 1° (1 1° · · · · · · · · · · · · · · · · · ·	T	athon T	- oth	di anala	ablumida	C - m	othulouo

 a A = acetic acid, B = benzene, C = acetone, D = dimethylformamide, E = ether, F = ethylene dichloride, G = methylene chloride, L = ligroin, M = methanol, N = ethanol, O = toluene, P = petroleum ether, S = Methyl Cellosolve, T = ethyl acetate, W = water. b Antiinflammatory assay.¹¹ a Cl analysis. d Ad = 1-adamantyl. $^{\bullet}$ V = homoveratryl. f S analysis.

ethylanthracene was made from 9- β -hydroxyethylanthracene¹⁶ using the following procedure described for 1- β -hydroxyethylnaphthalene.¹⁷

9- β -Chloroethylanthracene.—Thionyl chloride (2.3 ml.) was added slowly to a mixture of 6.6 g. of 9- β -hydroxyethylanthracene, 3.9 ml. of dimethylaniline, and 25 ml. of benzene. The solution was warmed for 30 min. on a steam bath, after which it was diluted with 3 vol. of ether. The mixture was washed first with water, twice with dilute HCl, and once with aqueous NaHCO₃. The ether solution was dried and concentrated, and the crude product was crystallized from ether-petroleum ether; yield 4.14 g. (57%), m.p. 87-90°. Recrystallization raised the melting point to 90-91.5°.

Anal. Caled. for $C_{16}H_{13}Cl$: C, 79.82; H, 5.44; Cl, 14.73, Found: C, 79.39; H, 5.69; Cl, 14.82.

9-Hydroxymethylanthracene.—To a solution of 10.3 g. of 9anthraldehyde in 100 ml. of warm ethanol was added 3.8 g. of NaBH₄ in small portions with stirring. The mixture was allowed to cool to room temperature. Water was added, and the product was filtered, washed with water and ethanol, and dried; yield 10.0 g. (96%), m.p. 158-161°.

9-Chloromethylanthracene.—Dry HCl was passed into a warm solution of 4.0 g. of 9-hydroxymethylanthracene in 80 ml. of ethanol keeping the temperature at 30-40°. The mixture was cooled in ice, and the product was filtered, washed with cold ethanol, and dried; yield 3.01 g., m.p. 132-133°.¹⁸

9- $(\beta$ -Carbomethoxyethyl)anthracene.—A solution of 133 g. of 9- $(\beta$ -carboxyethyl)anthracene¹⁹ in 4.5 l. of methanol was saturated with dry HCl below 25°. The solution was kept at 25° overnight and then concentrated to dryness *in vacuo*. The crude ester was crystallized from methanol; yield 132 g., m.p. 65°.

Anal. Caled. for $C_{18}H_{16}O_2$: C, 81.79; H, 6.10. Found: C, 81.94; H, 5.99.

9-(β -Carbomethoxyethyl)-5,8,8a,9,10,10a-hexahydro-9,10-obenzenoanthracene-5,8-dione (II, $\mathbf{R} = \mathbf{CH}_2\mathbf{CH}_2\mathbf{COOCH}_3$).—A solution of 26 g. of pure quinone and 26 g. of 9-(β -carbomethoxyethyl)anthracene in 350 ml. of ligroin (b.p. 80-100°) was refluxed for 45 min. The solution was cooled, and the product (39 g.) was filtered and recrystallized from a mixture of benzene and ligroin; yield 30 g., m.p. 186-189°. Anal. Calcd. for C₂₄H₂₀O₄: C, 77.45; H, 5.41. Found:

Anal. Calcd. for $C_{24}H_{20}O_4$: C, 77.45; H, 5.41. Found: C, 77.67; H, 5.49.

Preparation of Triptycenes by the Friedman and Logullo Procedure.⁹—The derivatives listed in Table I were made by either of the methods given below for 32 and 7. No attempt was made to study conditions to maximize the yields.

9-(β -**Carbomethoxyethy**])triptycene (32).—A solution of 157.5 g. of 9-(β -carbomethoxyethy])anthracene and 138 ml. of amyl nitrite in 1500 ml. of methylene chloride was added dropwise during 4 hr. to a stirred and refluxing solution of 118.5 g. of anthranilic acid in 600 ml. of acetone. Refluxing was continued for 15 min., after which time the mixture was cooled and washed twice with dilute HCl and twice with saturated aqueous NaHCO₃. The solution was dried, and the solvent was distilled *in vacuo*. The product was crystallized from methanol; yield 108 g.

Triptycene-9-carboxaldehyde Ethylene Acetal (7).—To a stirred and refluxing solution of 122.5 g. of anthracene-9-carboxaldehyde ethylene acetal in 1225 ml. of dioxane was added simultaneously during 6 hr. from separate dropping funnels solutions of 73.5 g. of anthranilic acid in 2450 ml. of dioxane and 78.3 g. of amyl nitrite in 2450 ml. of dioxane. The mixture was refluxed for another 30 min., after which time the solvent was distilled *in vacuo*. The product was crystallized from methanol; yield (two crops) 85.5 g.

 $9-(\beta$ -Carboxyethyl)triptycene (33).—The methyl ester (5 g.) in 85 ml. of methanol was hydrolyzed using 2.2 g. of NaOH and 17 ml. of water during a reflux period of 2 hr. The methanol was distilled *in vacuo*, and the residue was dissolved in water. The product was precipitated by acidification with HCl. The acid was filtered and washed thoroughly with water; yield 4.8 g.

Acid Chloride of $9-(\beta$ -Carboxyethyl)triptycene (34).—A solution of the acid (21.2 g.) in 300 ml. of dry benzene and 16.75 ml. of oxalyl chloride was refluxed and stirred for 1 hr. The mixture was concentrated *in vacuo*, and the crude acid chloride was recrystallized from a mixture of toluene and petroleum ether (b.p. $60-68^{\circ})^{20}$; yield 16.3 g. (73%).

Amides of Triptycenepropionic Acid.—These were made either from the methyl ester (32) or from the acid chloride (34). The following two procedures are illustrative.

Triptycene-9-propionamide (35).—A solution of 9-(β -carbomethoxyethyl)triptycene (5.0 g.) in 50 ml. of methanol and 100 ml. of liquid ammonia was heated for 18 hr. at 100° in a sealed vessel. The mixture was evaporated to dryness, and the crude product was crystallized from aqueous methanol; yield 3.92 g. (82%). The methylamide (37) and the dimethylamide (39) were also prepared by this procedure; yields 86 and 60%, respectively.

9- $(\beta$ -Homoveratrylcarbamoylethyl)triptycene (43).—A solution of 4.56 g. of homoveratrylamine in 25 ml. of dry benzene was added to a solution of 3.4 g. of the acid chloride of 9- $(\beta$ -carboxyethyl)triptycene in 25 ml. of benzene. The mixture was refluxed for 1 hr. Homoveratrylamine hydrochloride (1.91 g.) was filtered, and the filtrate was washed twice with dilute HCl and dried (MgSO₄). The benzene was distilled, and the amide was crystallized from methanol; yield 4.3 g. (90%).

Preparation of Amines by Reduction with Lithium Aluminum Hydride.—The amines 3, 12, 14, 26, 30, 36, 38, 40, 42, 44, 49, and 54 were prepared by reduction of the corresponding isocyanates, amides, nitriles, oximes, carbamates, etc. (see charts) using an equal weight of LiAlH₄ in either tetrahydrofuran or benzene-ether mixtures. The following will illustrate the general procedure.

 $9-(\gamma-Methylaminopropyl)$ triptycene Hydrochloride (38).—To a solution of 2.0 g. of LiAlH₄ in 35 ml. of dry tetrahydrofuran was added dropwise with stirring during 30 min. a solution of 2.0 g. of the amide 37 in 50 ml. of tetrahydrofuran. Stirring was continued at room temperature for 1 hr., after which time the mixture was refluxed for 45 min. The solution was cooled and

(20) When excess thionyl chloride at reflux temperature was used in this preparation, the acid chloride lost HCl and cyclized to form the α -tetralone derivative i. m.p. 301-305°, after crystallization from Methyl



i Anhydrous HF also effected the same cyclodelydra-

Cellosolve-methanol. Anhydrous HF also effected the same cyclodehydration of the acid. Anal. Calcd. for $C_{23}H_{16}O$: C, 89.58; H, 5.23. Found: C, 89.33; H, 5.45.

⁽¹⁶⁾ B. M. Mikhailov, Izv. Akad. Nauk SSSR., Otd. Khim. Nauk, 420 (1948); Chem. Abstr., 43, 208i (1949).

⁽¹⁷⁾ J. W. Cook and C. L. Hewett, J. Chem. Soc., 1098 (1933).

⁽¹⁸⁾ W. T. Hunter, J. S. Buck, F. W. Gubitz, and C. H. Bolen, J. Org. Chem., 21, 1512 (1956).

⁽¹⁹⁾ G. H. Daub and W. C. Doyle, J. Am. Chem. Soc., 72, 4449 (1952).

treated dropwise with a mixture of 13.5 ml, of water and 20 ml, of tetrahydrofuran. The organic layer was decauted, and the shudge was extracted with benzene. The combined solution was evaporated to dryness *in vacuo*. The crude product was dissolved in benzene, and the hydrochloride salt was precipitated using dry HCl; yield 2.08 g. (97%).

Methyl 2-(9-Triptycyl)ethyl Carbamate (27).—Triptycenepropionamide (35) (4.0 g.) was dissolved in a mixture of 40 ml, of methanol and 40 ml, of tetrahydrofuran, and this solution was added to 57 ml, of 0.435 M sodium methoxide in methanol. To the resulting solution was added dropwise with stirring 20 ml, of a 0.625 M solution of bromine in methanol, and the reaction mixture was heated under reflux for 1.75 hr. The mixture was evaporated to dryness, and the residue was taken np in water. The proluct was filtered, washed with methanol, and recrystallized from tohene; yield 67%.

9- $(\beta$ -**Aminoethyl**)**triptycene** Hydrochloride (29).—A mixture of 2.5 g, of the urethan 27 and 1.23 g, of KOH in 75 ml, of ethylene glycol and 5 ml, of water was refinxed gently for 2 hr. Part of the solvent was distilled *in vacuo*, and the mixture was diluted with water. The aminoethyltriptycene (28) was filtered and washed with water. The hydrochloride salt was prepared in ether and was crystallized from a mixture of Methyl Cellosolve and ether; yield 54%.

9-(β -Dimethylaminoethyl)triptycene Hydrochloride (31),--9-(β -Methylaminoethyl)triptycene hydrochloride (30) (1.7 g.) was converted with aqueons NaOH to the free base, which was recrystallized from aqueous methanol; yield 1.00 g., m.p. 161-168°.

.1nal. Caled, for $C_{23}H_{21}N$; C, 88.70; H, 6.80; N, 4.50, Found: C, 88.07; H, 7.00; N, 4.27.

The free base (1.0 g.) was dissolved in 10 ml, of tohene, and 0.3 ml, of $37 C_0^+$ aqueous formaldehyde was added. The solution was thoroughly mixed, warmed, and treated with 0.15 ml, of $98 C_0^+$ formic acid. The resulting mixture was refluxed for 1 hr, and evaporated to dryness under reduced pressure. The residue was dissolved in 100 ml, of ether, and the resulting solution was washed with aqueous NaHCb₃. The solution was dried, and the hydrochloride was precipitated with dry HCl and recrystallized from methanol-ether; yield 0.98 g. (92%).

9-(γ -Hydroxypropyl)triptycene (45).—A solution of 15 g, of the propionate ester **32** in 150 ml, of benzene was added with stirring in 10 min, to a solution of 10 g, of LiAlH₄ in 450 ml, of dry ether. The mixture was stirred and refluxed for 1 hr., after which time the excess hydride was decomposed with 60 ml, of ethyl acetate, and 300 ml, of 10% HCl was added slowly. The organic layer was separated, washed with dilute acid and with aqueous NaHCO₅, and dried (MgSO₄). The solvent was distilled, and the product was tritmated noder petroleum ether and filtered; yield 13.1 g, (95%).

9-(γ -Acetoxypropy))triptycene (47).—A mixture of 2.0 g, of the propanol 45 in 25 ml, of a 30% solution of HBr in acetic acid was kept at 25° for 2 hr. The solution was evaporated to dryness under reduced pressure, and the product was crystallized from ether-petroleum ether; yield 1.74 g, (75%).

9- $(\gamma$ -**Tosyloxypropy**)**triptycene** (**46**).—A solution of 7.8 g, of the propanol **45** in 20 ml, of dry pyridine was cooled to about 5°, and 5.25 g, of *p*-tolnenesulfonyl chloride was added with stirring. The cooling bath was removed, and the mixture was stirred for 3 hr, at room temperature. The solution was then poured into excess ice containing 50 ml, of concentrated HCl. The product was filtered, washed with water, dried, and recrystallized from a mixture of ethylene dichloride and ether; yield 7.05 g.

9-(γ -Cyanopropyl)triptycene (48).—A mixture of 7.0 g, of the tosylate 46 and 2.0 g, of dry NaCN powder in 30 ml, of dimethyl sulfoxide was stirred and heated to 140° in 3 min, and was kept at that temperature for 10 min. It was cooled and poured into icc-water. The product was filtered, washed with water, and dried; yield 4.72 g.

Triptycene-9-carboxaldehyde (8). A solution of 77.5 g, of the ethylene acetal (7) in 3880 mL of glacial acetic acid, 1000 mL of water, and 775 mL of concentrated HCl was refineed for 2 hr. The solution was cooled to -5° , and the product was filtered and washed with 50% acetic acid, water, and methanol; yield 62.5 g, (93%).

Triptycene-9-carboxaldoxime (9), ...A solution of the aldehyde 8 (3.0 g.) and 3.0 g. of hydroxylamine hydrochloride in 100 nd. of pyridine was refluxed for 2 hr. after which the pyridine was distilled *in vacuo*. The residue was dissolved in methylene chloride, and the solution was washed with dilute HCl and aqueous

NaHCO₃. The solvent was distilled, and the oxime was crystallized from othyl acetate-petroleum ether: yield 80%.

9-Cyanotriptycene (10),—A solution of 0.4 g, of the oxime **9** in 20 ml, of acetic anhydride was refluxed for 2 hr. The solvent was distilled *in vacuo*, and the product was crystallized from ether-petroleum ether; yield 0.29 g, (77%).

9-Hydroxymethyltriptycene (5) from Triptycene-9-carboxaldehyde (8). — A mixture of 1.0 g, of the aldehyde 8 and 50 ml, of methanol was warmed mutil homogeneous. It was cooled to room temperature and then treated with 1.0 g, of NaBH₄. The solution was stored for 1 hr, and then diluted gradually with 15 ml, of water. Some of the methanol was evaporated *in vacuo*, and the product was filtered and washed with water and methanol; yield 0.8 g. This route to the alcohol 5 is superior to that based on addition of benzyue to 9-hydroxymethylauthracene.

9-Diacetoxymethyltriptycene (11). In an attempt to condense triptycene-9-carboxaldehyde with γ -picoline, only the ahlehyde diacetate 11 was isolated. A solution of 1.0 g, of triptycene-9-carboxaldehyde (8) in 30 ml, of acetic anhydride and 1 ml, of γ -picoline was refluxed for 18 hr. The reaction mixture was evaporated to dryness *in cacho*. The residue was crystallized from methanol; yield 0.25 g.

9-Methyliminomethyltriptycene (13).—Triptycenealdehyde 8 (2.0 g.) was dissolved in 100 ml, of dioxane and 25 ml, of liquid methylamine, and the solution was heated for 7 hr, at 120° mder 105,45 kg./cm.² hydrogen pressure using about 5 g. of Raney nickel catalyst. No bydrogen was absorbed, so the catalyst was filtered, and the filtrate was evaporated to dryness *ibe vacuo*. The Schiff base was erystallized from a mixture of dimethylformatoide, methanol, and a little water: yield 1.64 g. (78° c). Acid hydrolysis of this Schiff base regenerated triptycene-9cenboxaldehyde. Although catalytic reduction failed under the above conditions, the Schiff base was converted in good yield to corresponding methylaminomethyl compound 14 by means of LiAlH₄.

9-Dimethylaminomethyltriptycene Hydrochloride (16).—This was prepared in 95°, yield from 9-monomethylaminomethyltrip-tycene (14) by the method given above for **31**.

Attempts to prepare this compound by alkylation of dimethylandine with 9-chloromethyltriptycene (4) were fruitless. Attempted reaction even at 180° resulted in 70% recovery of starting material. This was not necessed in view of the neopentyl nature of the chloride (4).

Triptycene-9-carboxaldehyde Cyanohydrin (25).—A solution of the aldehyde 8 (4.0 g.) in 250 ml, of liquid HCN was cooled in ice, and 16 g. of dry, powdered NaCN was added. The mixture was stirred at 0° for 30 min., after which time it was evaporated quickly to dryness in cacato below 25°. The residue was taken np in ethyl acetate and ice-water, and the organic layer was washed well with cold water, with dilute HCl, and again with water. The extract was dried and then concentrated to about 25 ml, under reduced pressure. Petrolemu ether (75 ml.) was added, and the product was filtered; yield 3.7 g. (84%).

Triptycene-9-carboxylic Acid (17). To a solution of 3.0 g, of triptycene-9-carboxaldehyde (8) in 40 ml, of pyridine was added with stirring a solution of 1.58 g, of KMnO₄ in 50 ml, of water during 90 min. The reaction mixture was maintained at about $45 \cdot 55^{\circ}$ during the addition and for an additional 90 min. The mixture was evaporated to dryness *in vacuo*, and the residue was taken up in water and 2 ml, of 50% NaOH. The manganese dioxide was filtered, and the filtrate was acidified with HCl. The product was filtered and washed with water: yield 2.94 g, 405° , . Compounds 2 and 18–22 were prepared from this acid by the methods given by Bartlett.²⁰

9- $(\beta$ -Pyrrolidinoethyl)triptycene Hydrochloride (24),—A solution of 0.65 g, of the chloroethyltriptycene (23) in about 25 ml, of pyrrolidine was heated for 18 hr, at 125° in a scaled vessel. The mixture was evaporated to dryness under reduced pressure. The residue was taken up in ether and excess aqueous NaHCD₃. The other layer was dried, and the hydrochloride was precipitated with dry HCl₅ yield 50%.

2- $(\beta$ -9-Triptycylpropionyl)cyclopentanone (50). To a solution of 7.5 g, of the morpholine enamine of cyclopentanone²² and 5.1 g, of triethylamine in 50 ml, of dry chloroform was added with stirring a solution of 16.3 g, of the acid chloride (34) in 50 ml, of dry chloroform. The temperature rose to 35–40°, and stirring

 ⁽²¹⁾ P. D. Bartlett and F. D. Greene, J. Ast. Chem. Soc., 76, 1088 (1954).
 (22) S. (16nig and W. Cendle, Ber., 93, 909 (1960).

at 35–38° was continued for 30 min. The reaction mixture was kept overnight at room temperature, after which 25 ml. of 6 N HCl was added. The mixture was stirred at 35-42° for 30 min. The chloroform layer was separated and washed with water, and the solvent was distilled *in vacuo*. The residue was crystallized from ether-petroleum ether; yield 8.5 g., m.p. 193–203°. A sample was recrystallized from ethylene dichloride-ether-petroleum ether.

5-(β -9-Triptycylpropionyl)valeric Acid (51).—A solution of the diketone 50 (7.85 g.) and 0.95 g. of NaOH in 100 ml. of 50% ethanol was refluxed for 4 hr. Concentrated HCl (2.5 ml.) was added, and most of the ethanol was distilled *in vacuo*. The product was filtered and washed with water; yield 7.5 g., m.p. 193-197°. A sample was recrystallized from tohene for analysis.

8-(9-Triptycyl)octanoic Acid (52).—A mixture of 7.3 g. of the keto acid 51, 1.05 g. of KOH, 7.5 ml. of 85% hydrazine hydrate, and 20 ml. of diethylene glycol was stirred and refluxed for 6 hr. Diethylene glycol (20 ml.) and 5.5 g. of KOH were added, and the mixture was heated for 17 hr. in an open flask in an oil bath kept at 195°. The reaction mixture was poured into several volumes of water. Then 12 N HCl (20 ml.) was added, and the mixture was heated, then cooled, and the product was filtered and washed well with water; yield 6.7 g., m.p. 160–168°. It was recrystallized from methanol-ether. The acid chloride was prepared using oxalyl chloride according to the procedure given above for the acid chloride 34. This was converted to the amide

53 using excess dry NH_3 in ether solution, and the amide was reduced with LiAlH₄ by the general procedure above to yield the amine hydrochloride 54.

13-(9-Triptycyl)-6-ketotridecanoic Acid (55).—The acid chloride of 8-(9-triptycyl)octanoic acid (52) was used to acylate the morpholine enamine of cyclopentanone by the procedure used above. The crude β -diketone on alkaline hydrolysis afforded the keto acid 55.

13-(9-Triptycyl)tridecanoic Acid Amide (56).—Wolff-Kischner reduction of the keto acid 55 by the procedure used for 52 gave the tridecanoic acid, which was converted to the amide 56 in the usual way. Reduction of the amide afforded the amine hydrochloride 57.

12-(9-Triptycyl)dodecylamine Hydrochloride (58).—Hofmann degradation of the amide 56 was carried out using the procedure employed with 35. The crude carbamate so formed was hydrolyzed by the method used for conversion $27 \rightarrow 29$ above.

Acknowledgments.—The authors thank Mr. W. L. Brown and associates for the microanalyses, and Dr. H. Boaz and co-workers for physical data. The mouse behavior studies were carried out by Mr. R. W. Kattau, and the antiinflammatory assays by Dr. R. Kraay and his associates.

Derivatives of Fluorene. XIX.^{1, 2} 9-o-Chlorocinnamylidenefluorene and Related Compounds

T. LLOYD FLETCHER, MOSES J. NAMKUNG, JOHN R. DICE, AND SANDRA K. SCHAEFER

Chemistry Research Laboratory of the Department of Surgery. University of Washington School of Medicine, Seattle, Washington 98105, and the Research Laboratories of Parke, Davis and Company, Ann Arbor, Michigan

Received November 20, 1964

In screening sponsored by the National Service Center of the National Cancer Institute, activity against an animal tumor was discovered with a compound presumed (and first reported in 1919) to be 9-o-chlorobenzylidenefluorene. Upon examination, the compound has been found to be 9-o-chlorocinnamylidenefluorene which was produced in small yield as the only recognizable product in an attempted sodium ethoxide-ethanol condensation of o-chlorobenzaldehyde and fluorene, presumably after formation of acetaldehyde and then o-chlorocinnamaldehyde or 9-ethylidenefluorene or both. A number of analogs have been made for antitumor screening, particularly by the phosphonium-ylide route which, in general, is much superior to the alkaline condensation method. Spectral properties were recorded and some new triphenylphosphonium fluorenylides were made as intermediates,

Included in the preparation of a number of derivatives of fluorene and aminofluorenes, with extended conjugation from the 9-position, we repeated the reaction reported by Sieglitz between fluorene and o-chlorobenzaldehyde in the presence of sodium ethoxide. We, too, obtained a small yield of the yellow product (m.p. $177-178^{\circ}$, lit. 176°) which had been named o-chlorobenzalfluorene,³ and observed the same distressing facts that analyses were not good, and that further attempted purification did not result in better analyses. About this time we were notified that the compound was showing slight antitumor activity against S180 in tests sponsored by the Cancer Chemotherapy National Service Center, and that a relatively large amount

(1) Paper XVIII in this series: H.-L. Pan and T. L. Fletcher, J. Med. Chem., 7, 31 (1964).

(2) This research was supported in part by Research Grant No. CA-01744 from the National Cancer Institute, by Career Development Award No. 5-K3-GM-14, 991 (T. L. F.) from the National Institutes of Health, and by Contract SA-43-ph-4320, Cancer Chemotherapy National Service Center, National Cancer Institute, National Institutes of Health. The advice of Drs. Howard W. Bond, Ronald B. Ross, Harry B. Wood, Jr., and C. Verne Bowen of the Cancer Chemotherapy National Service Center is also gratefully acknowledged.

(3) A. Sieglitz, Chem. Ber., 52, 1513 (1919).

was wanted for further testing. In view of the poor analyses and low yields of this substance (which also seemed to be a deeper yellow than expected from comparison with similar 9-benzylidenefluorenes), it appeared necessary both to prepare the o-chlorobenzylidenefluorene by an alternate route and to examine more critically the structure of the compound melting at 178°. It was then observed that analyses were consistent with an empirical formula C_2H_2 greater than that for the alleged compound. Thus we were led to feel that the compound wanted in further amounts by the CCNSC was probably 9-o-chlorocinnamylidenefluorene.

Badger and Spotswood described and confirmed the synthesis of 9-o-chlorobenzylidenefluorene⁴ (m.p. 69– 70°), essentially by Sieglitz's method, with no reference to Sieglitz's data or to the fact that there was a difference of over 100° in the melting points of the reported compounds. Reaction of o-chlorobenzaldehyde and 9-triphenylphosphine fluorenylide gives authentic 9-o-chlorobenzylidenefluorene. The melting point, al-

(4) G. M. Badger and T. M. Spotswood, J. Chem. Soc., 1635 (1959).